QoS in UMTS cellular systems as defined in the standards

Dr. David Soldani

(david.soldani@nokia.com, tel. +358.50.3633527)

S-38.3215 Special Course on Networking Technology for Ph.D. students at TKK



Contents

- GPRS network architecture
- QoS in transport network layer
- 3GPP organization and specifications
- IETF organization
- Spectrum allocation
- QoS concept and architecture
 - □ R97/98, R99, R5, R6 and R7





Applications and bearers categories

- In 3GPP, RT (conversational and streaming) and NRT (interactive and background) are used to describe both applications and bearer services
- In this course, RT/NRT are used for service applications, and for bearer services RT bearer or Guaranteed Bit Rate (GB or GBR) and NRT bearer or Non-GB (NGB or NGBR) are used instead of just RT and NRT, respectively





General Packet Radio Service architecture

UTRA FDD/TDD Serving Support Node WCDMA 128/384 kb/s • Registration, Authentication, Authorization • HSDPA (R5) 14.4 Mb/s • MM, SM (AC), Visited PLMN as the RAN/BSS • HSUPA (R6) 5.76 Mb/s • 2G: Encryption. Header compression. Cell level MM Encryption Header compression Cell level MM HLR PS Handovers Gc R Uu Gi Gr Gb/lu mode TE TE **PDN** GGSN UTRAN SGSN • Gb R97/98 (NRT) - 2G SGSN • Gb R99 – PFC and RT (str.) Gn • lu-ps R5 – RT (str.) TE Gp • R6/7 – RT (str. and conv.) R **Gateway Support Node** Allocates UE IP address **GGSN** Authorization **SGSN** MM and SM (AC) Other PLMN Home or visited PLMN

GERA FDMA/TDMA

- GSM/HSCSD GMSK, 9.6/14.4 kb/s
- GPRS CS1-4 GSMK, 20 kb/s per TS
- EDGE MCS1-9, 8-PSK, 48 kb/s per TS
- NACC and Enhanced TBF (R4)
- PS Handovers (R6)





QoS in transport network

- Not fully standardized in 3GPP
- Multiprotocol Label Switching (MPLS) can be used with IP transport
- Mapping of 3GPP QoS onto IP QoS/MPLS not standardized
- The L2 and L1 below the IP layer are not defined in 3GPP
 - □ Ethernet and its virtual local area network (VLAN) feature can be used
- Gn interface (GPRS CN nodes)
 - □ IP QoS based on differentiated services (DiffServ)
- Gb interface (SGSN-BSS)
 - □ Frame relay (FR) connections and IP-based from R4 and later releases
- Iu-ps (SGSN-RAN)
 - □ IP QoS based on differentiated services (DiffServ)
- Iub (RNC-Node B)
 - □ ATM over TDM and IP-based over ATM/Ethernet from R5 onwards





3GPP Technical Specification Group (TSG)

Project Co-ordination ETSI (Europe), ARIB and TCC (Japan), TTA (South Korea), ATI (USA), CCSA (China) Group (PCG) TSG GERAN TSG RAN TSG SA TSG CT **GSM EDGE** Services & System Core Network New Radio Access Network Radio Access Networks Aspects & Terminals **GERAN WG1** RAN WG1 SA WG1 CT WG1 MM/CC/SM (Iu) Radio Aspects Radio L1 Services GERAN WG2 CT WG3 RAN WG2 SA WG2 **Protocol Aspects** Architecture Interwork with Ext NWs Radio L2 & L3 RR **GERAN WG3** CT WG4 SA WG3 RAN WG3 MAP/GTP/BCH/SS Iub, Iur, Iu & UTRAN O&M Security **Terminal Testing** RAN WG4 SA WG4 CT WG5 Radio Perform, protocols Codec **Open Services Access** CT WG6 **RAN WG5** SA WG5 Smart Card Appl Aspects Mob Terminal conf tests Telecom Management





3GPP specification series numbering (1/2)

Subject of specification series	3G/GSM (R99 and later)	GSM only (R4 and later)	GSM only (before R4)
General information (long defunct)			00 series
Requirements	21 series	41 series	01 series
Service aspects (stage 1)	22 series	42 series	02 series
Technical realisation (stage 2)	23 series	43 series	03 series
Signalling protocol (stage 3) – user equipment to network	24 series	44 series	04 series
Radio aspects	25 series	45 series	05 series
CODECs	26 series	46 series	06 series
Data	27 series	47 series	07 series
		(none exists)	
Signalling protocols (stage 3) – RSS - CN	28 series	48 series	08 series
Signalling protocols (stage 3) – infra – fixed network	29 series	49 series	09 series
Programme management	30 series	50 series	10 series
Subscriber Identity Module (SIM/USIM), IC cards, test specs	31 series	51 series	11 series
OAM&P and Charging	32 series	52 series	12 series
Access requirements and test specifications		13 series (1)	13 series (1)
Security aspects	33 series	(2)	(2)
UE and (U)SIM test specifications	34 series	(2)	11 series
Security algorithms (3)	35 series	55 series	(4)

^{1.} The 13 series GSM specifications relate to European-Union-specific regulatory standards. On the closure of ETSI TC SMG, responsibility for these specifications was transferred to ETSI TC MSG (Mobile Specification Group) and they do not appear on the 3GPP file server.

^{4.} The original GSM algorithms are not published and are controlled by the GSM Association.





^{2.} The specifications of these aspects are spread throughout several series.

^{3.} Algorithms may be subject to export licensing conditions. See the relevant 3GPP page. See also the relevant ETSI pages.

3GPP specification series numbering (2/2)

- R97/98/99 for GSM-only specifications
 - □ 4-digit numbers: e.g., 03.60
 - □ Version number: 6.x.x (R97), 7.x.x (R98) and 8.x.x (R99)
 - □ Example: TS 03.60 v. 6.11.0 is an R97 specification
- Newer 3GPP specifications
 - □ 5-digit numbers: e.g. 3GPP TS 23.060 ← GSM TS 03.60
 - □ Version number: 3.x.x (R99), 4-7.x.x. (R4-7)
- See www.3gpp.org







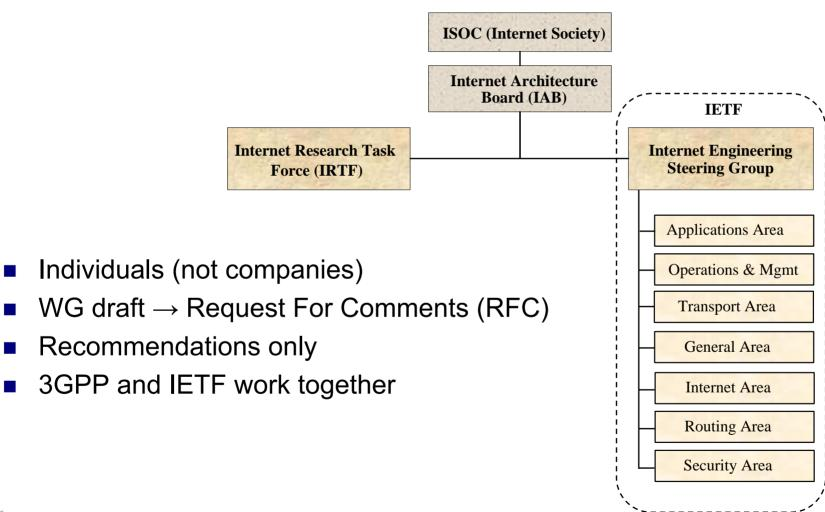
3GPP technical specification process

- Technical Report (TR) → Technical Speciation (TS)
 - □ **Stage 1**: high-level user requirements (service aspects from the user's perspective)
 - Stage 2: architecture, key functionality and overall message exchange
 - Stage 3: contains the protocol (detailed message and procedure descriptions)
 - □ Amendments using the CR process
- 3GPP specifications language
 - □ "Shall" (mandatory), "Should" (recommendation), "May" (optional), and "Can" (possible situation or action)





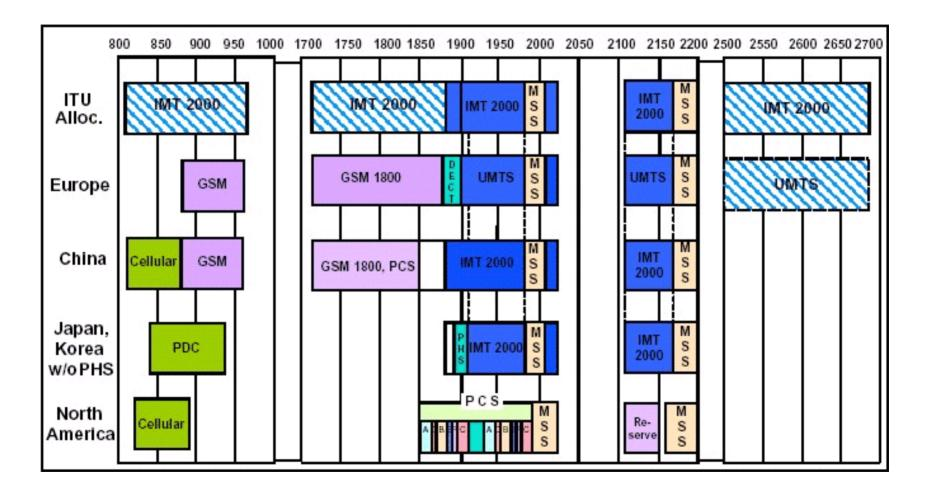
IETF organization







WARC-2000 IMT-2000 frequencies







3GPP planned operating bands

Operating band	Uplink (MHz)	Downlink (MHz)	Total	Channels
GSM400	478.8–486	488.8–496	$2 \times 7.2 \text{ MHz}$	35
GSM400	450.4–457.6	460.4–467.6	$2 \times 7.2 \text{ MHz}$	35
GSM850	824–849	869–894	$2 \times 25 \text{ MHz}$	124
RGSM	876–915	921–960	2 × 39 MHz	194
EGSM	880–915	925–960	2 × 35 MHz	173
GSM900	890–915	935–960	2 × 25 MHz	124
GSM1800 (DCS)	1710–1785	1805–1880	2 × 75 MHz	374
GSM1900 (PCS)	1850–1910	1930–1990	$2 \times 60 \text{ MHz}$	299
UMTS-FDD (I) ^a	1920–1980	2110–2170	2 × 60 MHz	12
UMTS-FDD (II)	1850–1910	1930–1990	$2 \times 60 \text{ MHz}$	12
UMTS-FDD (III)	1710–1785	1805–1880	$2 \times 75 \text{ MHz}$	15
UMTS-FDD (IV)	1710–1755	2110–2155	$2 \times 45 \text{ MHz}$	9
UMTS-FDD (V)	824–849	869–894	$2 \times 25 \text{ MHz}$	5
UMTS-FDD (VI) ^b	830–840	875–885	$2 \times 10 \text{ MHz}$	2
UMTS-FDD (VII)	2500–2570	2620–2690	$2 \times 70 \text{ MHz}$	14
UMTS-TDD	1900–1920 and	2010–2025	20 + 15 MHz	7

a) Core band; b) Japan.





Packed Data Protocol (PDP) context

- Virtual communication pipe established between the UE and the GGSN for delivering user data traffic stream
- Defined in the HLR, UE (MS), SGSN and GGSN by
 - ☐ A **PDP context identifier** (index of the PDP context)
 - □ A PDP type (e.g., PPP or **IP**)
 - ☐ A PDP address (e.g., an **IP address**)
 - □ An Access Point Name (APN) (label describing the access point to the packet data network)
 - □ A QoS profile (bearer service attributes)
- Secondary PDP context in R99 and later releases
 - Associate to a primary PDP context
 - May have only a different QoS profile





Packed Flow Context (PFC)

- Provide QoS handling between the SGSN and BSS in R9 and later release
- The 3GPP specifications are not very clear on whether one PFC can be shared by several UEs or only used by one UE
- A given PFC can be shared by one or more activated PDP contexts (aggregated packet flow) with identical or similar negotiated QoS requirements (aggregate BSS QoS profile)
- The aggregate BSS QoS profiles specify the QoS that the BSS needs to provide for a given packet flow between the UE and SGSN including the radio and Gb interfaces
- In R5, the PFC was further evolved by adding UE-specific flow control functionality (SGSN – BSC)





QoS profile in R97/98

Precedence class (1-3)

- Indicates the priority for maintaining the bearer service
- □ The possible values are high, normal and low level

Delay class (1-4)

- Refers to end-to-end transfer delay through the GPRS system
- ☐ There are three predictive delay classes and one best-effort class

Reliability class

 Defines data reliability in terms of residual error rates for the probability of data loss, data delivery out of sequence, duplicate data delivery and corrupted data

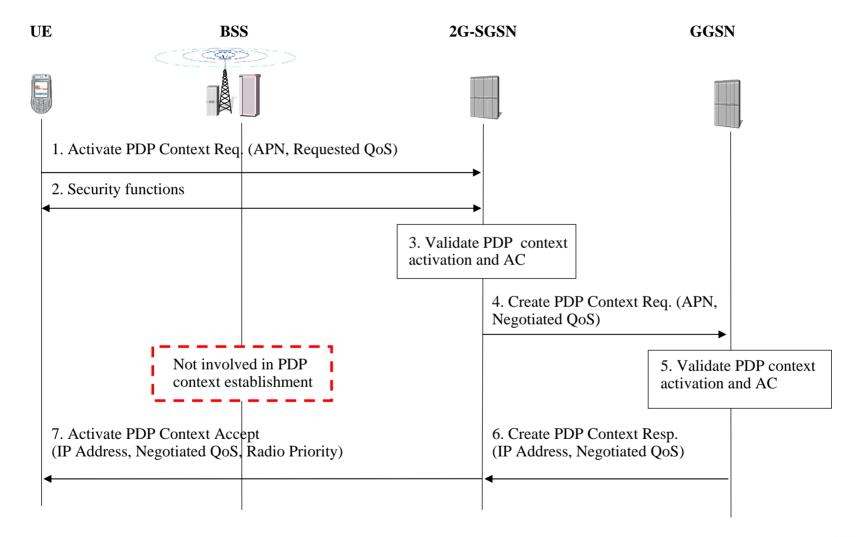
Throughput (peak and mean) class

- User data throughput that characterize the expected bandwidth required for a PDP context
- (There is no guarantee that the level can be sustained, especially as UE capability and radio resource availability have an impact on throughput)





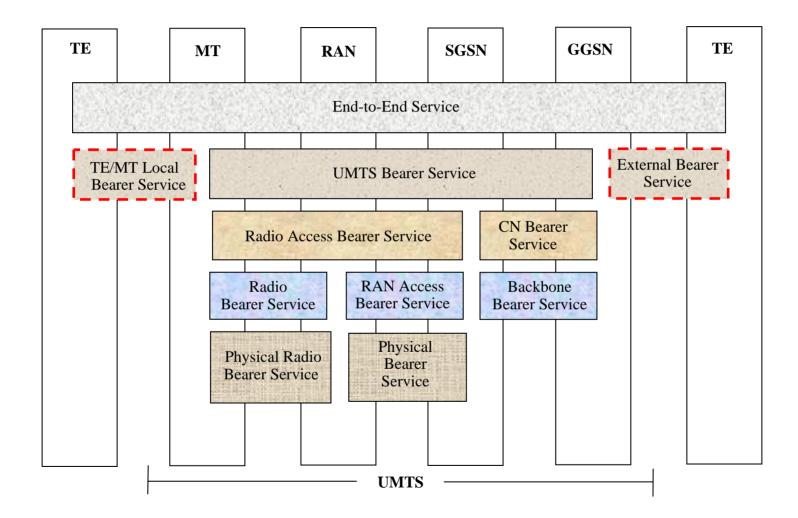
R97/98: PDP context establishment







R99: End-to-end QoS architecture

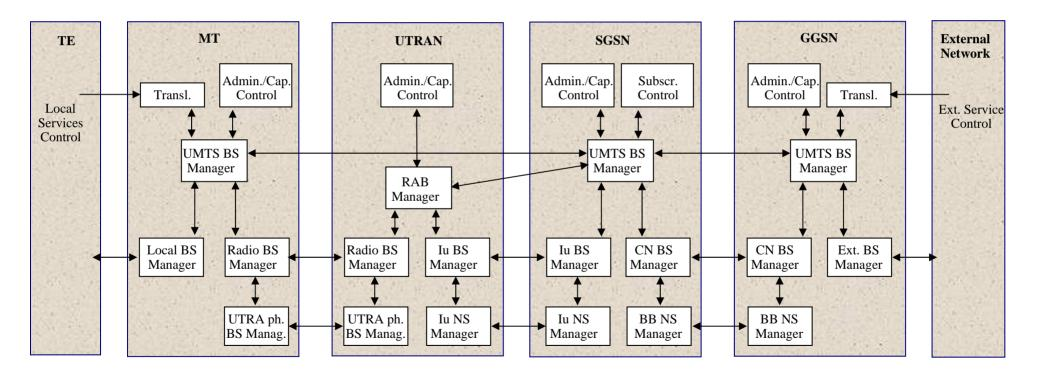






R99: QoS functions in the control plane

Establishment and modification of bearer service

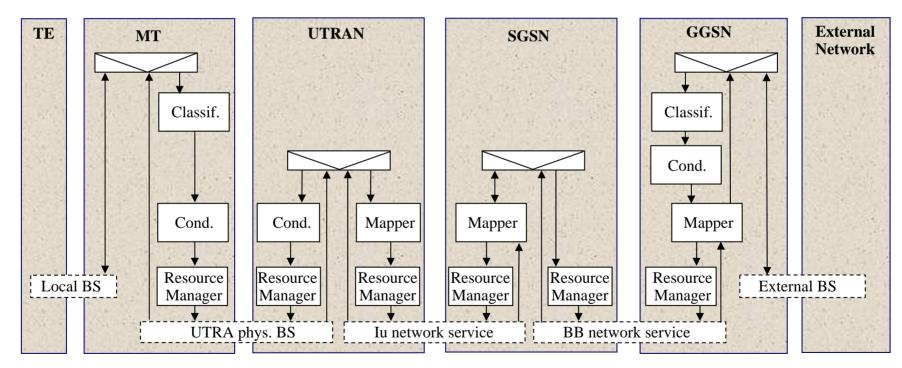






R99: QoS functions in the user plane

 Provisioning of QoS negotiated and maintenance of data transfer characteristics



Data flow direction indication





QoS profile in R99 and later releases

- Traffic class
 - Conversational, Streaming, Interactive and Background
- Maximum bit rate (kb/s)
 - Peak bit rate of the bearer service
- Guaranteed bit rate (kb/s)
 - GBR for conversational and streaming bearer services
- Delivery order (yes/no)
 - Order of data packets maintenance
- Maximum SDU size
 - Maximum size for which the network needs to satisfy the negotiated QoS
- SDU error ratio
 - Fraction of SDUs lost or detected as erroneous
- Residual bit error ratio
 - □ Undetected BER in the delivered SDUs

- Delivery of erroneous SDUs (y/n/–)
 - For values 'yes' and 'no' error detection is applied, but for the value '-' it is not done
- Transfer delay (ms)
 - Maximum delay for the 95th percentile of the delay distribution for all delivered SDUs during the lifetime of a bearer service
- Traffic Handling Priority (THP)
 - □ Relative importance of the SDUs belonging to the Interactive class
- Allocation/Retention priority (ARP)
 - Relative importance of a UMTS bearer compared with other UMTS bearers for allocation/retention of the UMTS bearer
- Source statistics descriptor
 - □ For RAB service only
 - □ "Speech" or "unknown"







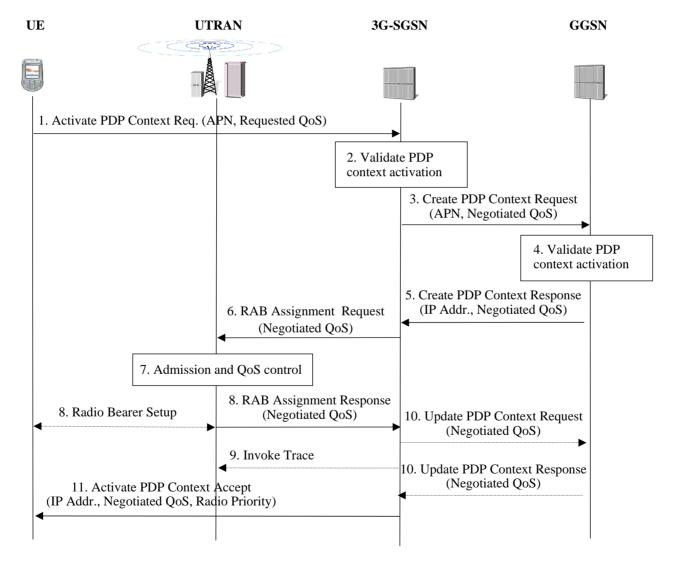
QoS mapping in R99

- The mapping of QoS attributes between the application attributes and the UMTS bearer service attributes is not standardized
- In similar manner, the mapping from UMTS bearer service attributes to CN bearer service attributes in not standardized
- On the other hand, the mapping between UMTS bearer and RAB service attributes and their values is specified: one to one mapping





R99: PDP context activation for lu-ps







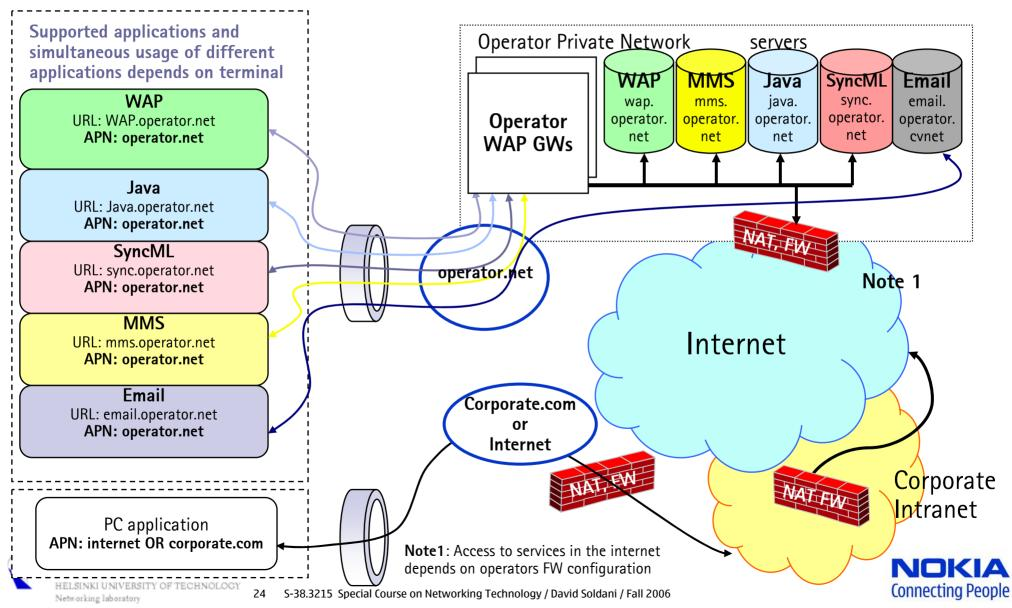
R99 attributes from R97/98 attributes

Resulting R99 Attribute		Derived from R97/98 Attribute		
Name	Value	Value	Name	
Traffic class	Interactive	1, 2, 3	Delay class	
	Background	4		
Traffic handling priority	1	1	Delay class	
	2	2		
	3	3		
SDU error ratio	10 ⁻⁶	1, 2	Reliability class	
	10-4	3		
	10 ⁻³	4, 5		
Residual bit error ratio	10 ⁻⁵	1, 2, 3, 4	Reliability class	
	4*10 ⁻³	5		
Delivery of erroneous SDUs	'no'	1, 2, 3, 4	Reliability class	
	'yes'	5		
Maximum bit rate [kb/s]	8	1	Peak throughput class	
	16	2		
	32	3		
	64	4		
	128	5		
	256	6		
	512	7		
	1024	8		
	2048	9		
Allocation/Retention priority	1	1	Precedence class	
(not relevant for the UE)	2	2		
	3	3		
Delivery order	yes'	yes'	Reordering Required (Information	
	'no'	'no'	in the SGSN and the GGSN PDP	
			Contexts)	
Maximum SDU size	1 500 octets	(Fixed value)		

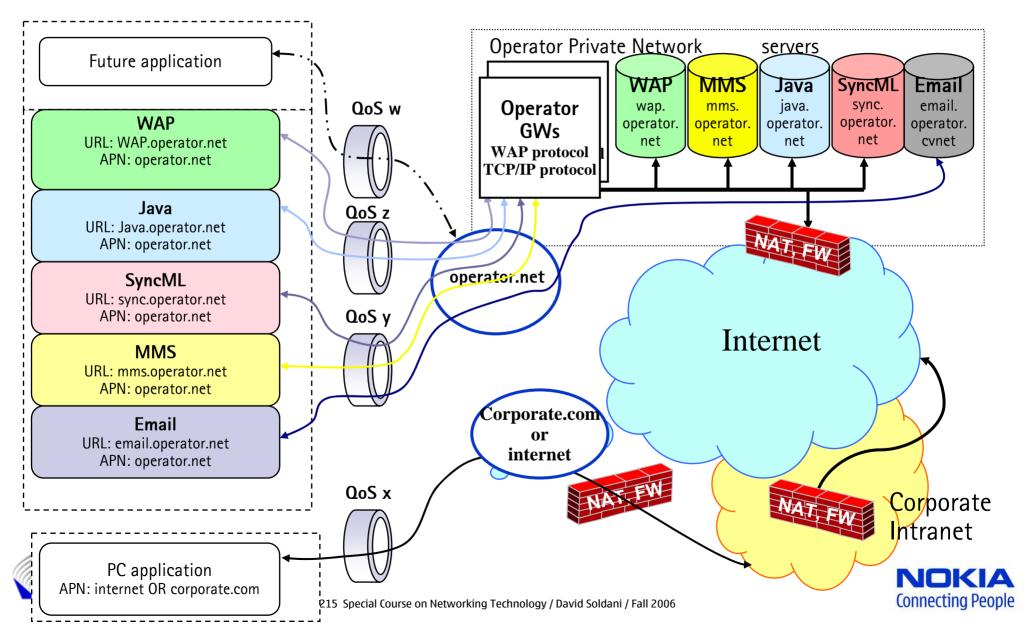




Initial GPRS networks – no QoS



GPRS networks – with QoS



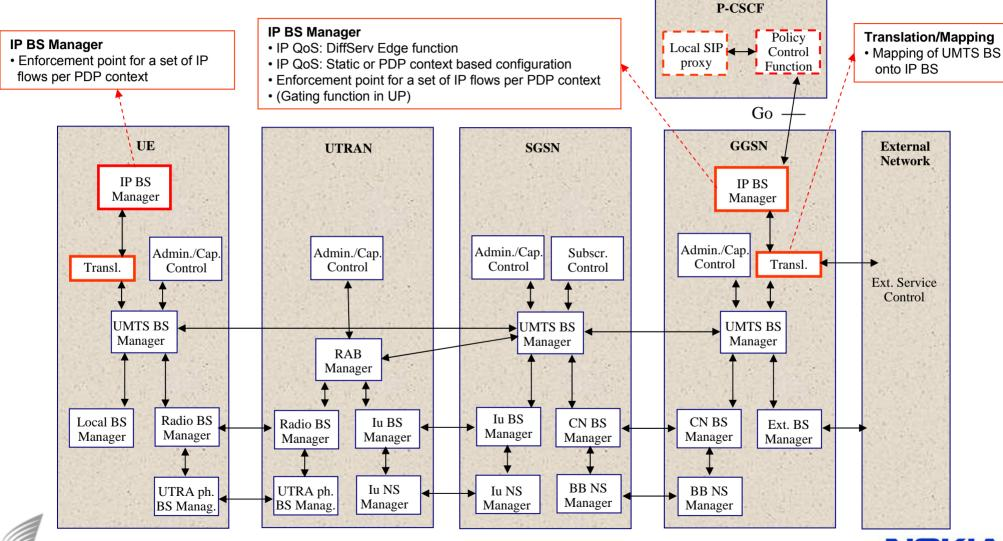
R5: Main end-to-end QoS amendments

- Service Based Local Policy (SBLP) functionality
 - IMS application session characteristics (SDP attributes) used for bearer service QoS authorization
- IMS/P-CSCF: Policy Decision Function (PDF)
 - QoS authorization
- GGSN: Policy Enforcement Point (PEP)
 - □ Enforces (executes) policy decision
- QoS parameter mapping
 - □ Defined for the UE, GGSN/PEP and P-CSCF/PDF
- GGSN: Dynamic provision of "Gating info" from "IMS session info"
 - □ Gating allows user packets to flow through or to be discarded
 - Only authorized traffic passes through GGSN (to and from the UE)
- GPRS and IMS domains are able to exchange charging identifiers as part of QoS authorization





R5: End-to-end QoS architecture for CP





R5: Go interface (1/2)

Binding information

- □ Authorization token Id ('*IMS session* Id and *PDF* Id')
- ☐ Flow Ids for IP flows within the same IMS application session (media component or multimedia session)

'Authorized QoS' for the PDP context (bearer)

- □ Data Rate (i.e., Max Bit Rate for NGB or Guaranteed Bit Rate for GB bearer services)
- ☐ Maximum QoS Class (i.e., the highest class that can be used for the bearer)
- □ (Derived from authorized QoS info for IP flows of a media component, which is extracted from the SDP parameters)





R5: Go interface (2/2)

Gate description

- □ Packet classifiers (source and destination IP address, source and destination ports, protocol ID)
- □ Gate status (opened/closed)
- □ (IP packets matching an SBLP-supplied filter are subject to the gate associated with that packet filter)

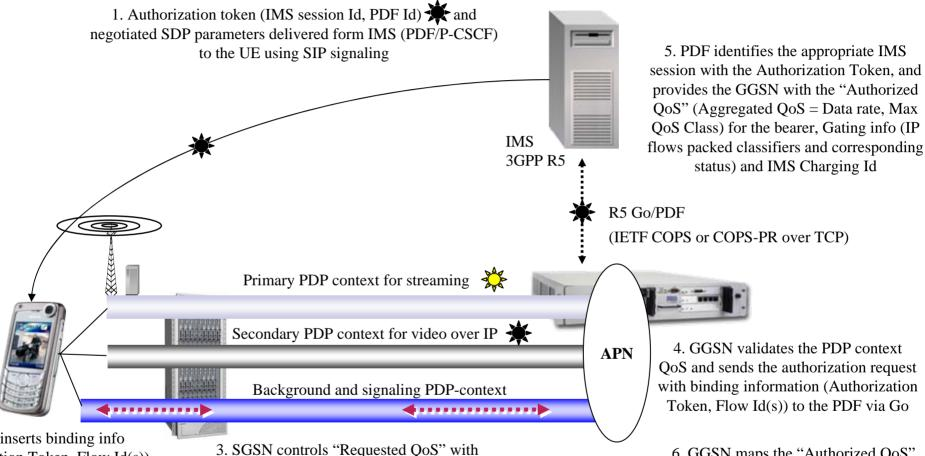
Charging identifiers

- ☐ GPRS and IMS charging identifiers (GCID and ICID)
- □ (The operator may correlate the corresponding IMS and GPRS charging records to each other)





R5: QoS handling – Go interface



2. UE inserts binding info (Authorization Token, Flow Id(s)), APN, "Requested QoS", in the PDP context activation request

3. SGSN controls "Requested QoS" with "Subscribed QoS" from HLR, and negotiates the QoS with GGSN

7. SGSN setups the radio access bearer and provides the Negotiated QoS profile to RAN and UE

6. GGSN maps the "Authorized QoS" onto Authorized UMTS QoS information, and returns the "Negotiated QoS" profile

for the bearer to the SGSN





R6: Main QoS amendments

- Gq interface
 - □ Between the PDF and Application Function (AF)
 - □ PDF is a stand-alone element
- R5 Go interface is not changed
- Possibility to multiplex several service applications' data flows (application sessions or media components or multimedia sessions) into one PDP context

(i.e., an AF session description can consist of more than one media component)





R6: Gq interface

Authorization token (in accordance with R5)

- Used as binding information between an application session and related bearer session (PDP context)
- Provides the GGSN with the PDF address

Media component description

- Part of an AF session description (e.g., SDP) conveying information about the media of the application session
- ☐ (The PDF uses this information for the QoS authorization and gating decision)

AF-Application Identifier

- Provides additional application information to the PDF for QoS authorization
- ☐ (The parameter values and the logic that AF uses to determine the application identifier are not standardized)

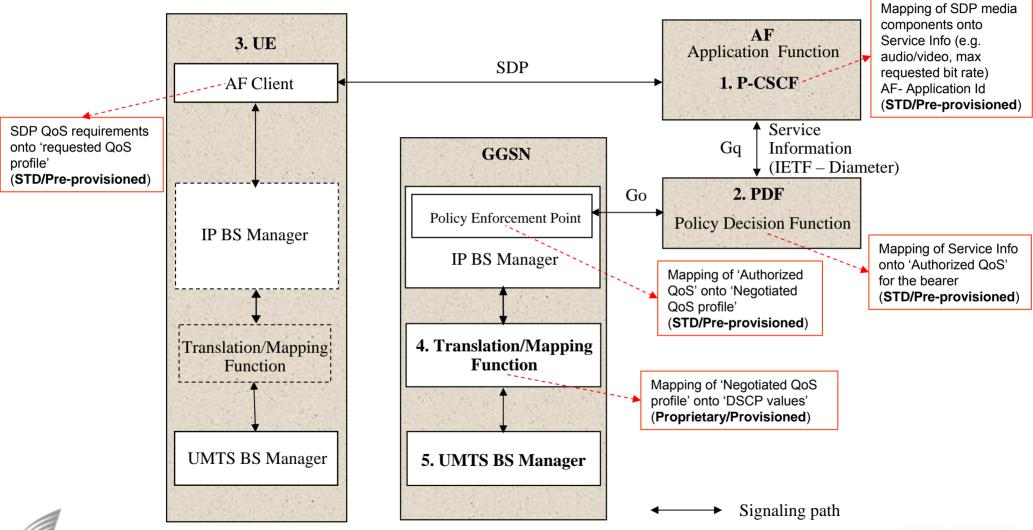
Charging identifiers

 GPRS and IMS charging identifiers (GCID and ICID, respectively), as described in R5 for the Go interface



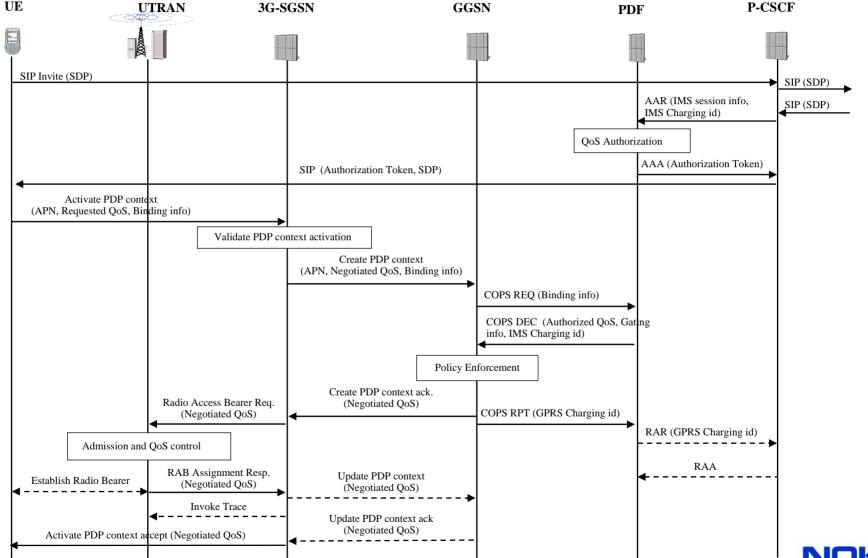


R6: QoS architecture and QoS mapping



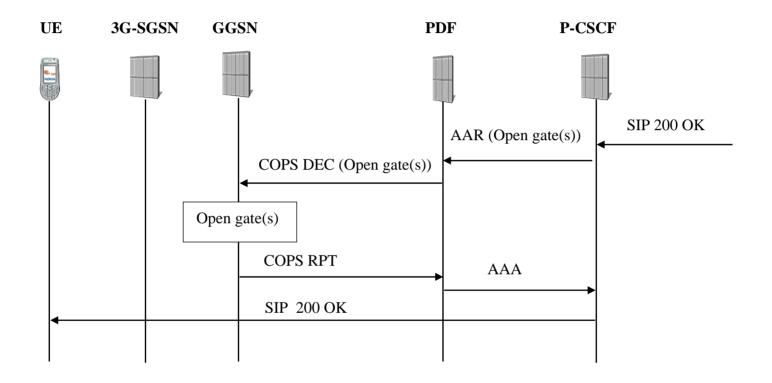


R6: Resource authorization and reservation





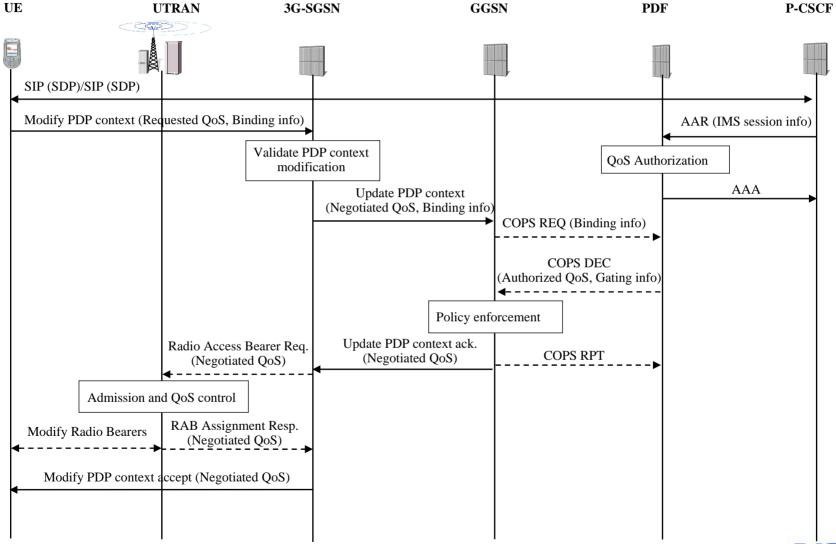
R6: Opening and closing the gate





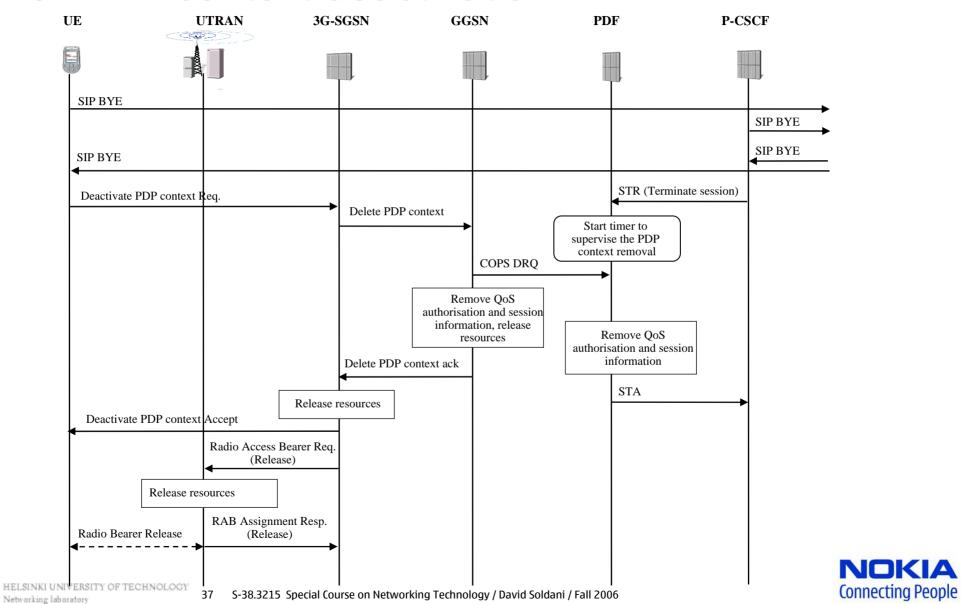


R6: UE initiated PDP context modification





R6: PDP context deactivation





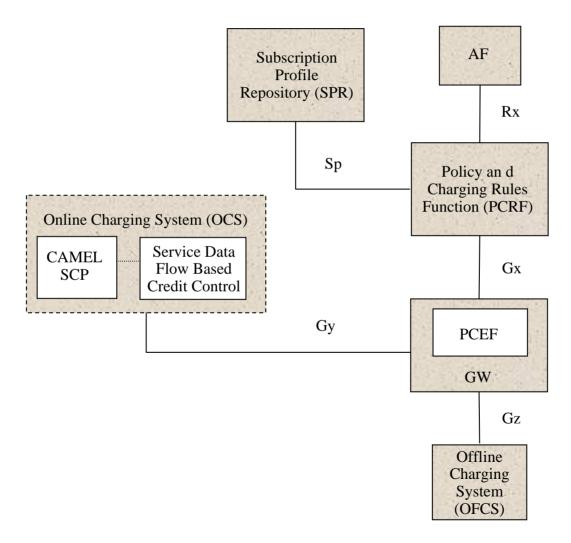
Main QoS amendments in R7

- A new work item called 'policy and charging control' (PCC) is established to combine R5 and R6 QoS and policy control functionality with R6's flow-based charging (FBC) functionality
- Whereas QoS and policy control provides QoS authorization for the bearer based on dynamic service requirements, the FBC provides the possibility to give rules for differentiated charging





R7: Draft PCC overall architecture







References

- D. Soldani, M. Li and R. Cuny (eds.), QoS and QoE Management in UMTS Cellular Systems, John Wiley and Sons, June, 2006, 460 pp.
 - http://eu.wiley.com/WileyCDA/WileyTitle/productCd-0470016396.html
 - http://www.connecting.nokia.com/NOKIA/nns.nsf/a/78786C 61AB5A7C5AC225718F0026BAA3

(Contact Mr. Geoff Farrell @ Wiley gfarrell@wiley.co.uk)

See also:

□ http://lib.tkk.fi/Diss/2005/isbn9512278340/



